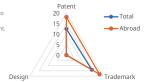
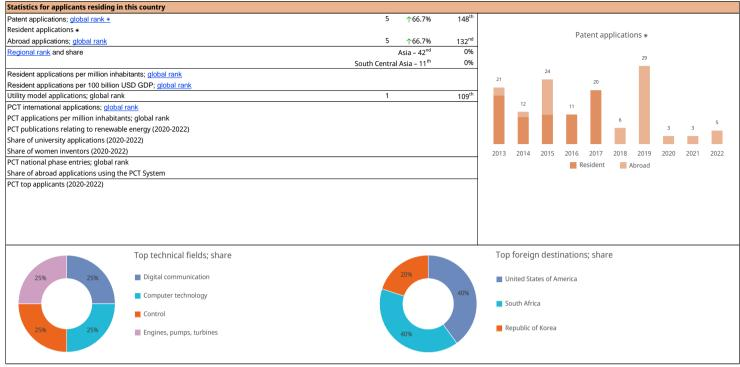
# Nepal

## Rankings are delineated on a scale of 0 to 100, designating first place as 100, last place as 0, and 50 indicating the midpoint.



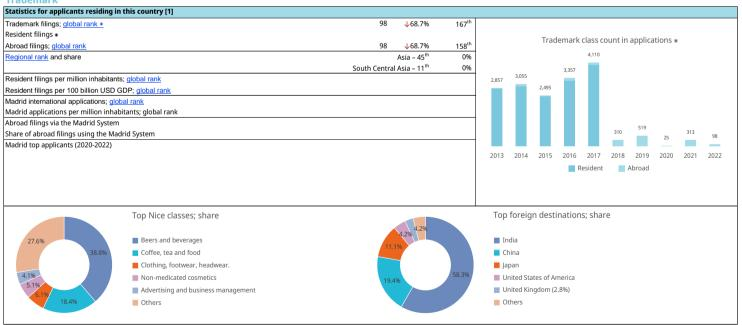
### O IP Statistics Data Center

Find out more about the Global Innovation Index ranking



Statistics for the IP office	
Total applications; global rank *	Country of origin of non-resident applications; share
Resident; share	
Non-resident; share	
Patent Grants	
Patents in force; global rank	
National IP office - applications per examiner	
National IP office - grant delay in months	

## **Trademark**



Statistics for the IP office [1]			
Total filings; global rank *	Country of origin of non-resident filings; share		
Resident; share			
Non-resident; share			
Number of Classes Specified in Trademark Registrations			
Trademarks in force; global rank			
National IP office - applications per examiner			
National IP office - registration delay in days			

Industrial design										
Statistics for applicants residing in this country [2]										
Designs in applications; global rank *										
Resident filings *			Design count in applications *							
Abroad filings; global rank	0	146 <sup>th</sup>	Design count in applications *							
Regional rank and share			21							
Resident filings per million inhabitants; global rank				16	15	15				
Resident filings per 100 billion USD GDP; global rank										
Hague international filings; global rank										
Abroad filings via the Hague System										
Share of abroad filings using the Hague System							2			
Hague top applicants (2020-2022)								1		
			2013 2	2014 2015	2016	2017	2018 20	19 2020	2021	2022
			2013 2	.014 2015					2021	2022
					F	Resident	Abro	ad		
Top Locarno classes; share				Top for	eign des	stinatio	ns; share			
Statistics for the IP office [2]										

Statistics for the IP office [2]	
Total filings; global rank *	Country of origin of non-resident filings; share
Resident; share	
Non-resident; share	
Number of Designs in Industrial Design Registrations	
Industrial designs in force; global rank	
National IP office - applications per examiner	
National IP office - registration delay in days	

## **Geographical indications**

Geographical indications in force by product category	Geographical indications in force by legal means					

## Plant variety

Titalic variety				
Plant variety applications filed by applicants residing in this country	Plant variety in force			
Resident	National			
Abroad				
Regional				

## Note

- (1) For trademarks, filings refer to the number of classes specified in applications.
- (2) For industrial designs, filings refer to number of designs contained in applications.
- (3) Statistics are produced regardless of whether the home office of the applicants supplied statistics or not. An asterisk symbol indicates that the home IP office did not supply statistics.
- (4) Statistics relating to "technical fields" are extracted from the Patstat database and are based on the publication date.
- (5) The indicator "resident applications per million population" is available for countries with a polulation greater than one million. The "indicator per GDP" is available for countries whose total GDP exceeds 10 billion US Dollar.
- (6) Shares of the top foreign destinations are based on absolute count of applications, that is, one application filed at a regional office is counted as one application niled at the European Union Intellectual Property Office or the Patent Office of the Cooperation Council for the Arab States of the Gulf is multiplied by the corresponding number of member states. One application filed at the European Patent Office or the African Regional Intellectual Property Organization is counted as one application abroad if the applicant does not reside in a respective member state, or as one resident application and one application abroad if the applicant resides in a respective member state.
- (8) Percentage with a plus or minus symbol indicates the percentage change from the previous year.
- (9) Both national and regional data are used to establish the list of countries relating to non-resident filings.

Source: WIPO statistics database; last updated: 12/2023