

IP Data Collection and Dissemination at WIPO

Sub-Regional Workshop on the Development and Effective Use of Intellectual Property Statistics for ARIPO Member States Harare, Zimbabwe - September 14 to 16, 2016

IP statistics are used to better understand and promote:

Policy



(Photo: flickr.com/unlawyer)





Business



(Photo: flickr.com/aashhiff)



(Photo: flickr.com/Marcelo Gradella Villalva)

Who uses IP statistics?

Business decisionmakers

Investors

Innovators (R&D) IP offices and policymakers

WIPO collects filing and registration statistics for the following IP rights:

Patent and Utility models



(Photo: flickr.com/Daniel Foster)

Trademarks



(Photo: flickr.com/Marina Noordegraaf)

Industrial designs




(Photo: flickr.com/Lhyza Libertad)

Plant varieties

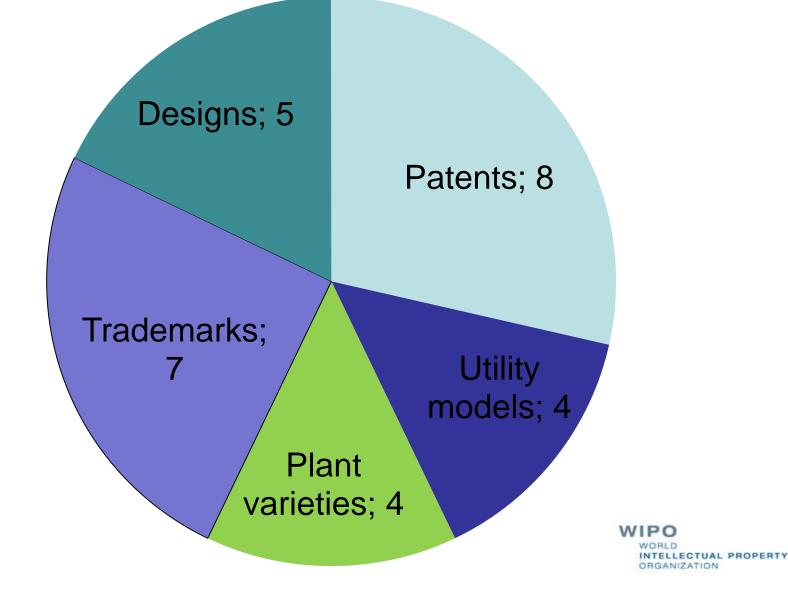


(Photo: flickr.com/backonthebus)

The International Bureau has been collecting and publishing IP filing and registration statistics from national offices since 1883



WIPO's 28 IP statistics questionnaires



Patent statistics questionnaires

- Patent filings by country of origin
- Patent grants by country of origin
- Patent grants by year of filing
- Patents pending
- Patents in force by origin
- Patents in force by year of filing
- Regional Patent validations (applies to ARIPO and EPO only)
- Patent filings under the PPH program

Patent filings by country of origin


WIPO Industrial Property Statistics Patents 2015 Table: Patent Filings - by Origin Office Information: Enter data into the green-colored cells where applicable Please do not include utility model / petty patent statistics. If not possible, please specify this in the Notes box. ZW (two-letter Office code) Reporting Office: 2015 (calendar year, i.e., 1 January to 31 December) Year: Notes: (please enter any explanatory notes as necessary) Direct filings at PCT National your office Phase Entries Total check Totals: 0 0

Provisional patent applications should not be included

0

(Country/Territo	ory of Origin				
	ZW	(DOMESTIC FILINGS)			0	
	AF	Afghanistan			0	
	AL	Albania			0	
	DZ	Algeria			0	
	AD	Andorra			0	
	AO	Angola			0	
	AG	Antigua and Barbuda			0	
	AR	Argentina			0	
	-		-	-		WIPO
	ZM	Zambia			0	WORLD
	ZW	Zimbabwe			0	INTELLECTUAL PROPERTY ORGANIZATION
	XX	OTHERS			0	ORGANIZATION

Two-letter codes according to WIPO Standard ST.3 and ISO 3166



(Photo: flickr.com/Den's Lens 2000)

4	ANNE	X A, SECTION 1				
LIST OF STATES, OTHER ENTITIES AND INTERGOVERNMENTAL ORGANIZATIONS, IN ALPHABETIC SEQUENCE OF THEIR SHORT NAMES, AND THEIR CORRESPONDING CODES						
AFGHANISTAN AFRICAN INTELLECTUAL PROPERTY		CONGO (see Congo, below; Democratic Republic of the Congo)				
ORGANIZATION (OAPI) ⁽¹⁾ AFRICAN REGIONAL INTELLECTUAL	OA	CONGO COOK ISLANDS	CG CK			
PROPERTY ORGANIZATION (ARIPO) ⁽¹⁾	AP	COSTA RICA	CR			
ALBANIA	AL	CÔTE D'IVOIRE	CI			
ALGERIA	DZ	CROATIA	HR			
ANDORRA	AD	CUBA	CU			
ANGOLA	AO	CURAÇAO	CW			
		WIPO				

Patents in force by year of filing

WIPO Industrial Property Statistics Patents - 2015

Table: Patents in Force - By Year of Filing

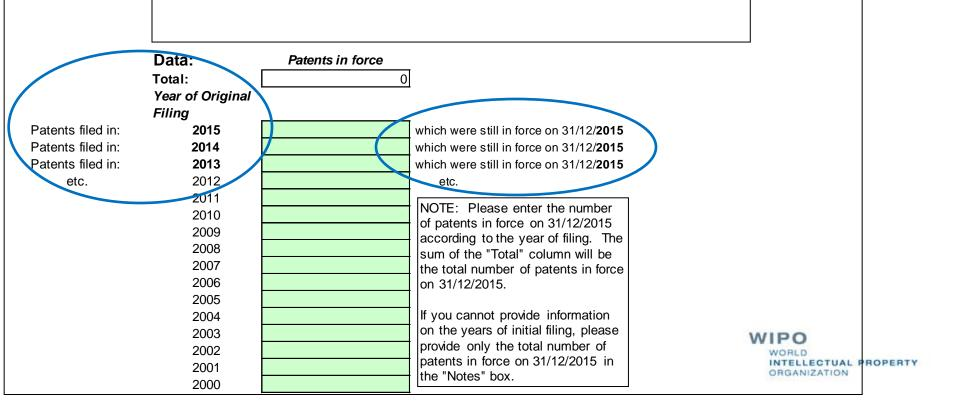
Please do not include utility model / petty patent statistics. If not possible, please specify this in the Notes box. Office Information: (Enter data into the green-colored cells where applicable)

Reporting Office:

Year:

KE (two-letter Office code) 2015 (calendar year, i.e., 1 January to 31 December)

Notes: (please enter any explanatory notes as necessary)



Utility model statistics questionnaires

- Utility model filings by country of origin
- Utility model grants by country of origin
- Utility models in force by origin
- Utility models in force by year of filing

Trademark statistics questionnaires

- Trademark applications by country of origin
- Trademark registrations by country of origin
- Trademark registrations in force by year of registration
- Trademark applications by class
- Trademark registrations by class
- Collective and certification mark applications by country of origin
- Collective and certification marks in force by year of registration

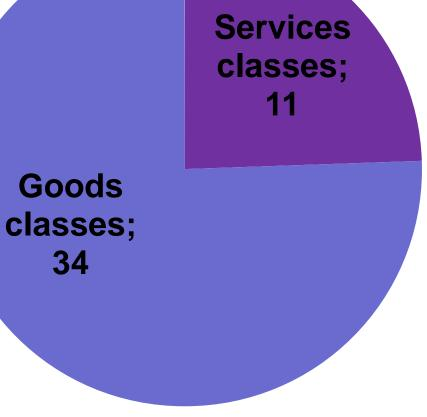
Trademark applications by country of origin

WIPO Indu	strial Property Statistics	5			
Marks - 20			If your office accept		
Walks - 20	15		applications, pleas		
			second column the		
Table: Trade	mark Applications by Origin)	classes specified in	applications.	
					_
	a <u>tion: (Enter data into the gre</u>			e)	
Reporting Office:		(two-letter Office Co			
Year:	201	5 (calendar year, i.e.,	1 January to 31 Dece	ember)	
Notes: (please ei	nter any explanatory notes as neces	sary)			
Data: Please do	not include applications resulting	from Renewals or f		itions.	
		\frown	Total number		
	(Direct	(sum) of classes		
		applications at	specified in these		
		your office	applications		
Cneck Totals:		0	0		
Country/Territor					
KE	(DOMESTIC APPLICATIONS)				
AF	Afghanistan				
AL	Albania				
DZ	Algeria				
AD	Andorra				
AO	Angola				
VE	Vemen				
YE ZM	Yemen Zambia				WIPO
ZW					WORLD
	Zimbabwe OTHERS				ORGANIZATION
	UTIERS				on on the second

PROPERTY

The Nice Classification classification of goods and services applied for the registration of marks

- **Top Nice classes**
- Service class 35 Advertising and business management
- Goods class 9 Scientific, photographic, computers and software
- Goods class 25 Clothing



Trademark applications by class

WIPO Indus Marks - 201	strial Property Stat 5	tistics						
Table: Trader	nark Applications by C	Class						
Office Informa Reporting Office: Year:	ition: (Enter data into t	the green-colored IT (two-letter Off 2015 (calendar yea	ice Code)					
Notes: (please en	ter any explanatory notes a	as necessary)						
Data: Please d	o not include application	hs resulting from Re	enewais or		aria Des	o o	6	10 0
Country/Territory		k Totals. 20	U	U	4	U		
of Origin		ce Class:	01	02	03	04	05	44 45
IT	(DOMESTIC APPLICATIO	NS) 0						
AF	Afrikanistan							
AL	Afghanistan Albania	0						
DZ	Algeria				4		6	10
AD	Andorra	0						
				<u> </u>	4 + 6	10	14	IPO
				=	4 + 0	+ 10		WORLD
				$\overline{}$				ORGANIZATION

Harmonizing differences in trademark filing and registration systems across IP offices

IP offices following a single class filing system: 1 Nice class per application

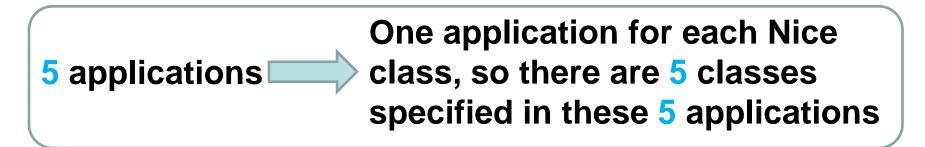
(Photo: flickr.com/Ana Danesh)

IP offices following a multiple class filing system: several Nice classes per application



(Photo: flickr.com/xoheidiox)

Offices that follow a single class filing and registration system (example)



Offices that follow a multiple class filing and registration system (example)



One or more Nice classes, for example 20, can be specified in these 5 applications

Trademark applications by country of origin

WIPO Industrial Property Statistics	
If your office accepts multi-class	N
applications, please provide in the	
Table: Trademark Applications by Origin second column the total number of classes specified in applications.	
Office Information: (Enter data into the green-colored cells where applicable)	
Reporting Office: IT (two-letter Office Code)	
Year: 2015 (calendar year, i.e., 1 January to 31 December)	
Notes: (please enter any explanatory notes as necessary)	
Data: Please do not include applications resulting from Renewals or from Madrid Designations.	
Total number	
Direct (sum) of classes	This is a sum
your office applications	of the number
Check Totals: 5 20	
Country/Territory of Origin	of classes
IT (DOMESTIC APPLICATIONS)	specified NOT
	-
AF Afghanistan	Nice class
AL Albania _	numbers 1 to
DZ Algeria	
AD Andorra	45.
AO Angola]
YE Yemen	
ZM Zambia	WIPO
ZW Zimbabwe	WORLD INTELLECTUAL PROPERTY
XX OTHERS	ORGANIZATION

Trademark applications by class

WIPO Indus Marks - 201	trial Property Statistics 5					
Table: Tradem	ark Applications by Class					
Office Informa Reporting Office: Year:						
Notes: (please en	er any explanatory notes as necessa	ary)				
Data: Please do	not include applications result	ting from Renewal	s or from M	adrid Designa	tions.	
	Check Totals:	20 0	0	4 C		10 0
Country/Territory						
of Origin	Nice Class:	01	02	03 04	05	44 45
IT	(DOMESTIC APPLICATIONS)	0				
AF	Afghanistan	0				
AL	Albania	0				
DZ	Algeria	2.		4	6	10
AD	Andorra	0				
	•			4 . 6	10	PO
			=	: 4 + 6 + ´		WORLD
						INTELLECTUAL PROPERTY ORGANIZATION
				\smallsetminus		

Industrial design statistics questionnaires

- Design applications by country of origin
- Design registrations by country of origin
- Design registrations in force by year of registration
- Design applications by class
- Design registrations by class



Offices that follow a single design filing and registration system (example)



Offices that follow a **multiple** design filing and registration system (example)

10 applications 10 applications 10 applications can contain, for 10 applications can contain, for example, a total of 60 designs

Industrial design applications by origin

WIPO Industrial Property Statistics Industrial Designs - 2015

Table: Design Applications by Origin

If your office accepts applications that contain multiple designs, please provide in the second column the total number of designs contained in the applications.

Office Information: (Enter data into the green-colored cells where applicable)

Reporting Office:	FR	(two-letter Office code)
Year:	2015	(calendar year, i.e., 1 January to 31 December)

Notes: (please enter any explanatory notes as necessary)

Data: Please do not include applications resulting from Renewals or from Hague Designations.

			To fail Manual and a f
			Total Number of
		Direct	Designs contained
		applications at	in these
		your office	applications
Check Totals:		1	0 60
Country/Territor	y of Origin		
FR	(DOMESTIC APPLICATIONS)		

AF Afghanistan AL Albania DZ Algeria AD Andorra AO Angola Antigua and Barbuda AG AR 60 10 Argentina AM Armenia

Plant variety protection statistics questionnaires — (not applicable in many African countries)

- Plant variety protection applications by origin
- Plant variety protection titles by origin
- Plant variety protection titles in force by year of registration
- Plant variety protection titles in force at end of reporting year



IP Statistics questionnaires and explanatory notes

www.wipo.int/ipstats/en/data_collection/questionnaire

Data Collection - Member States


WIPO invites national and regional IP offices to participate in our annual worldwide collection of data on industrial property statistics. We are now compiling 2015 data.

Please complete and return the questionnaires that apply to your office by **April 15**, **2016**, to ipstats.mail@wipo.int. For offices with limited internet access, paper versions of the questionnaires can be sent upon request.

WIPO employs certain standards for collecting and reporting IP statistics. We ask you to adhere to the following:

- base your data on calendar year (January 1-December 31);
- please use only the two-letter codes defined by the ISO 3166-1-alpha-2 standard (search by selecting "Country codes") or according to WIPO Standard ST.3 PDF
- define the country of origin based on the residency of the first named applicant.







Simplified questionnaire

WIPO Industrial Property Statistics - Simplified questionnaire -

Complete questionnaires and further explanatory notes are available at: <u>www.wipo.int/ipstats/en/data_collection/questionnaire/</u> You do not need to provide data for years prior to 2015 if you have already submitted these in the past. Do not hesitate to contact us at: ipstats.mail@wipo.int

Please return this questionnaire to:

ipstats.mail@wipo.int

Your office (to be completed)

Country name	
Two-letter country code (ISO3166)	
Office name	

A. Patents

Note: Please do not include utility models, petty patents, provisional applications, etc.

A1: Patent applications filed

Year of filing:	2012	2013	2014	2015
Residents:				
Non-residents - filed directly at your office Non-residents - PCT national phase entries				
Total:	0	0	0	0
A2: Patents granted				
Year of grant:	2012	2013	2014	2015
Residents:				
Non-residents:				
Total:	0	0	0	0

Statistics from IP offices are combined with data compiled from WIPO-administered systems







Presentation and dissemination of national and regional IP office statistics at <u>www.wipo.int/ipstats/en/</u>

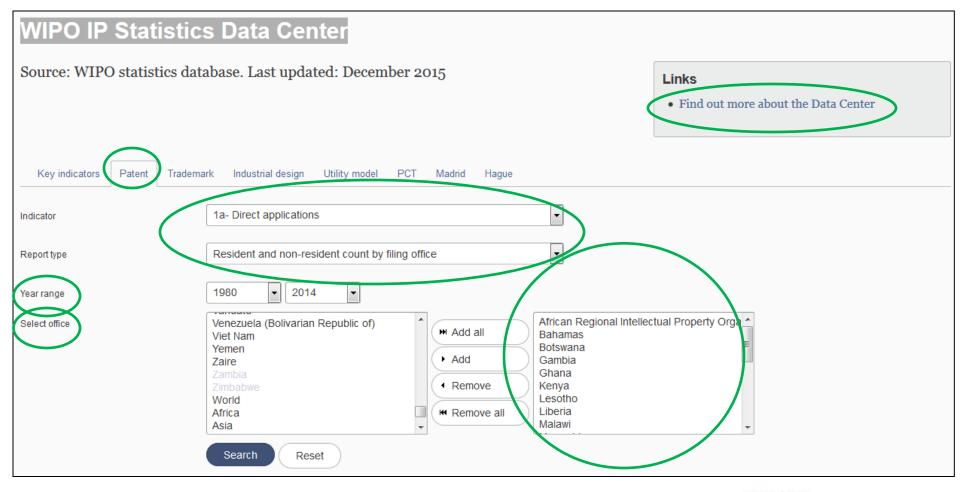
WIPO IP Statistics Data Center

IP Statistical Country Profiles

World Intellectual Property Indicators publication

WIPO IP Facts and Figures publication

Online dynamic IP Statistics Data Center



Statistical Country Profiles



Population (Million): 45.55 (2014) (Rank = 30)

Gross Domestic Product (Billion US\$)(Constant 2011 US\$ (PPP)): 126.44 (2014) (Rank = 69)

IP Filings (Resident + Abroad, Including Regional) and Economy


Year	Patent	Trademark	Industrial Design	GDP (Constant 2011 US\$)	IP Filings and Economic Growth (Set first available year to 1)
2000				67.06	- Patent - Trademark - Industrial Design
2001		628		69.59	8 GDP
2002	24	797	73	69.97	
2003	37	836	56	72.02	
2004	39	815	45	75.70	4
2005	40	1,090	102	80.17	2
2006	54	1,714	54	85.24	
2007	52	1,529	42	91.21	0 2000 2001 2002 2003 2004 2005 2006 2007 2008 2009 2010 2011 2012 2013 2014 Source: WIPO statistics database; last updated: 12/2015
2008	67	1,438	39	91.42	Source, wir o statistics balause, last updated, 12/2013
2009	56	1,774	76	94.44	
2010	81	2,236	69	102.38	
2011	160	2,871	87	108.63	
2012	143	2,599	94	113.58	
2013	182	3,087	80	120.04	
2014	161		79	126.44	

World Intellectual Property Indicators

Over 100 pages of simple graphs and tables covering the latest trends in filing and registration of IP rights

Grouped by technologies and industries

Contrasted against population and GDP



WIPO IP Facts and Figures

Provides a simplified overview of the World Intellectual Property Indicators publication

Serves as a quick reference guide to the latest year of filing and registration statistics for most IP offices worldwide

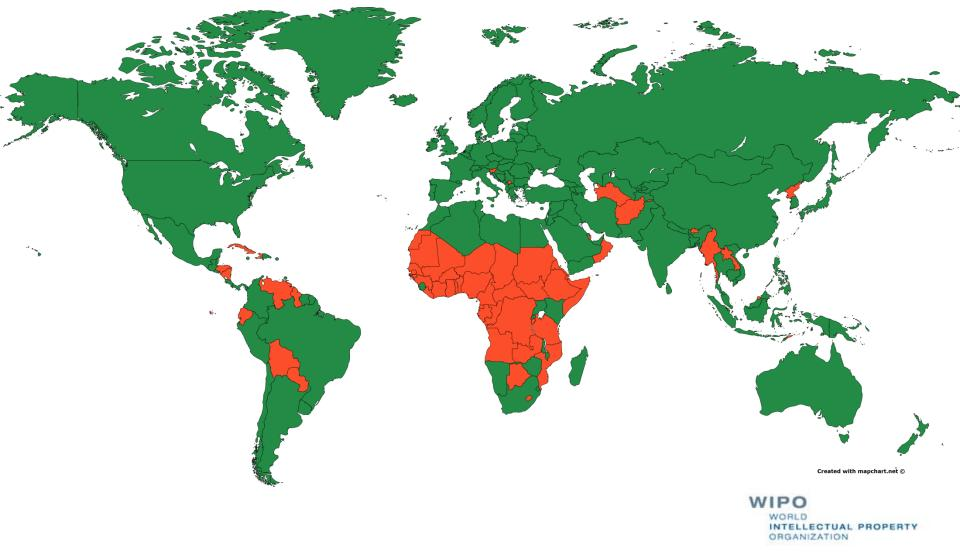


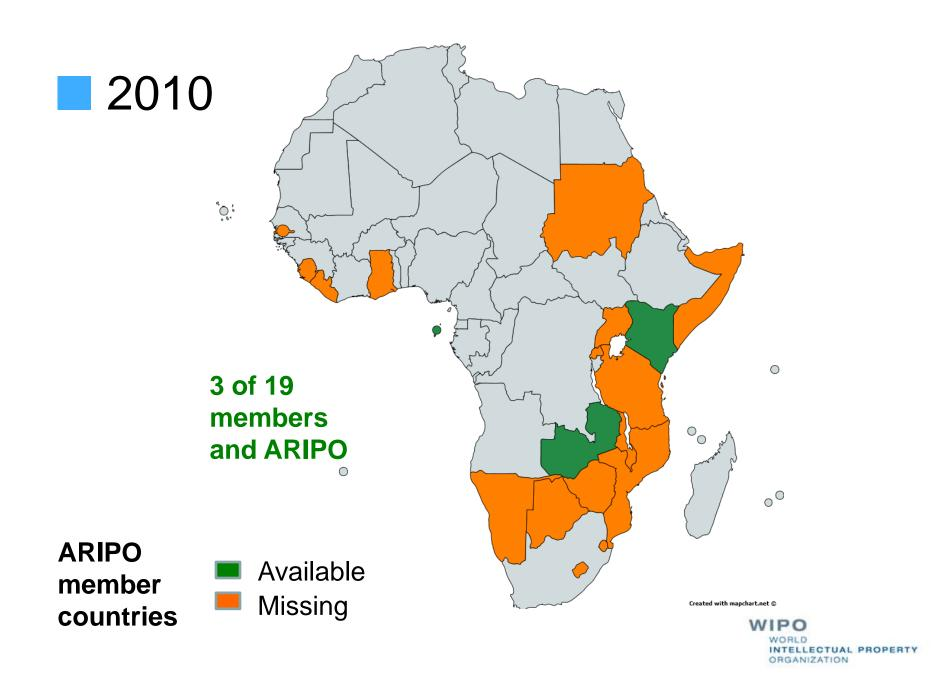
Statistical publications for WIPOadministered treaties

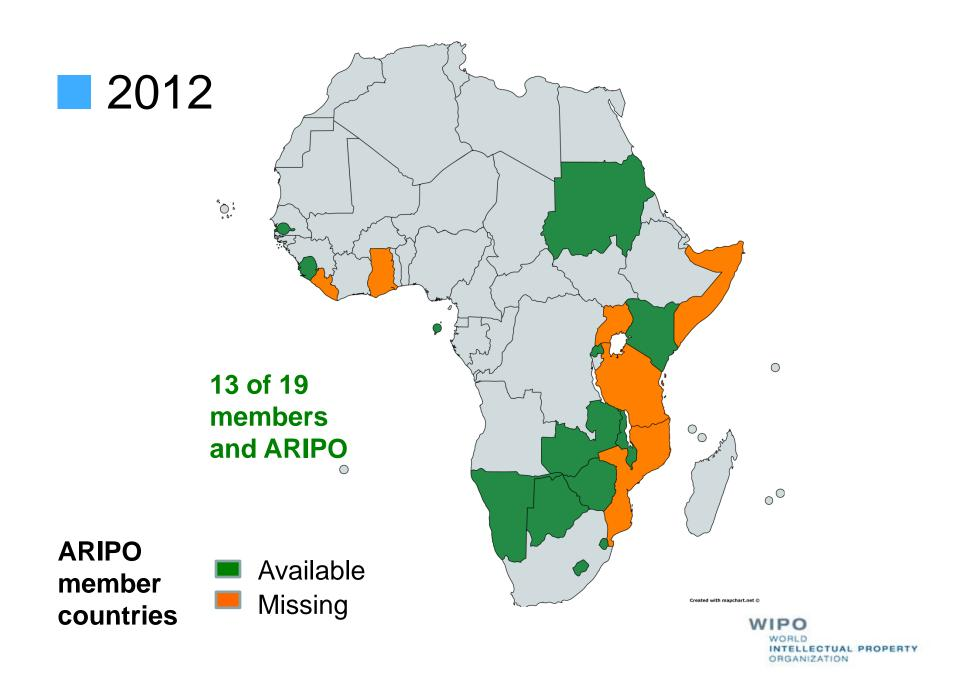


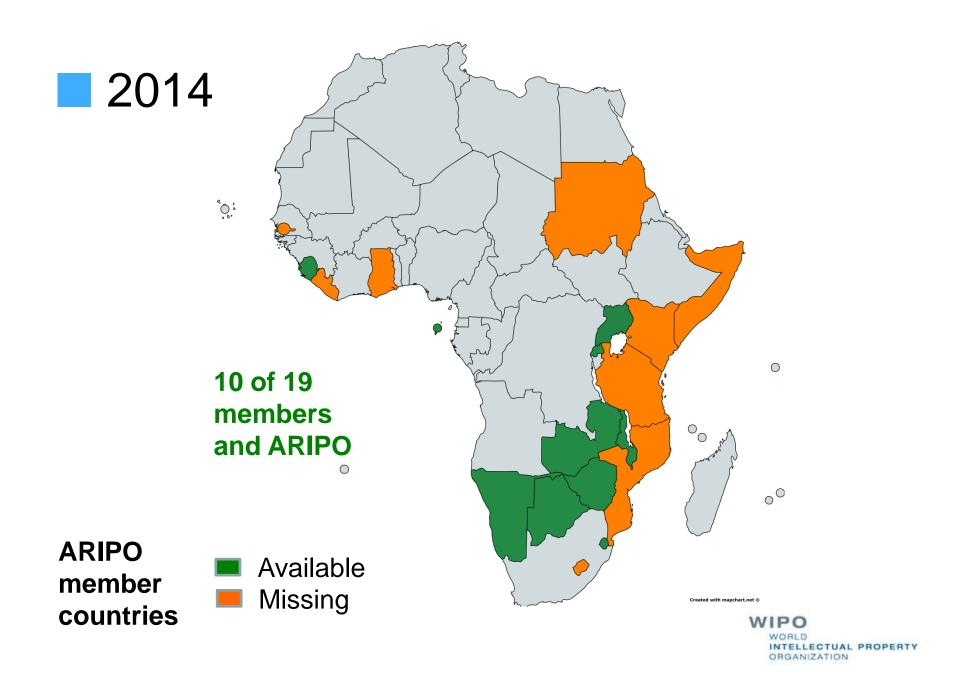
Comprehensive facts, figures and analysis of the international patent, trademark and industrial design systems

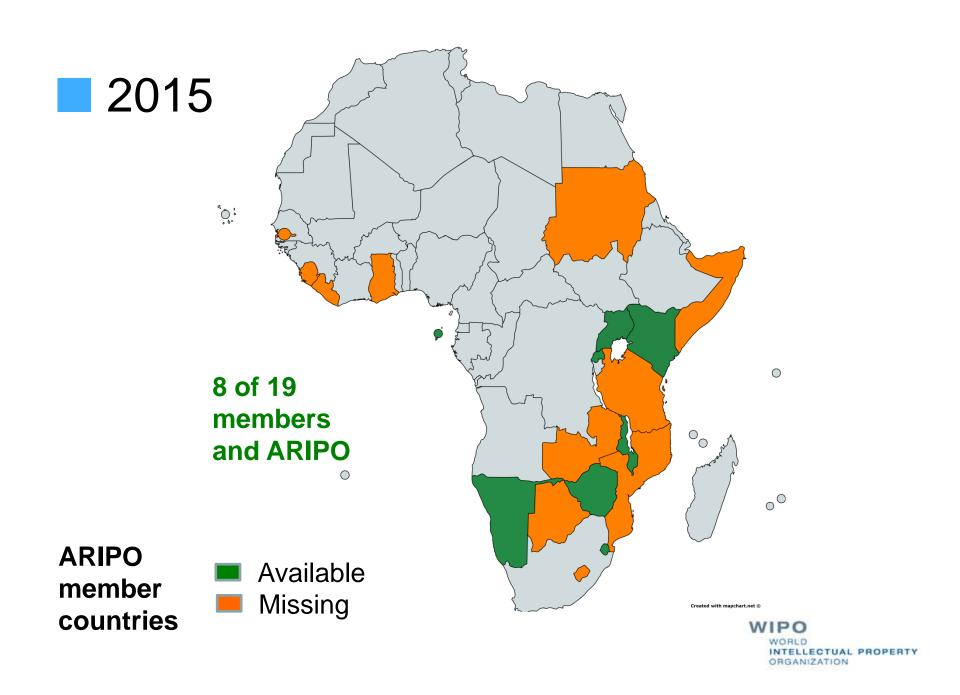
128 national and regional IP offices replied to WIPO's annual IP statistics survey for 2015

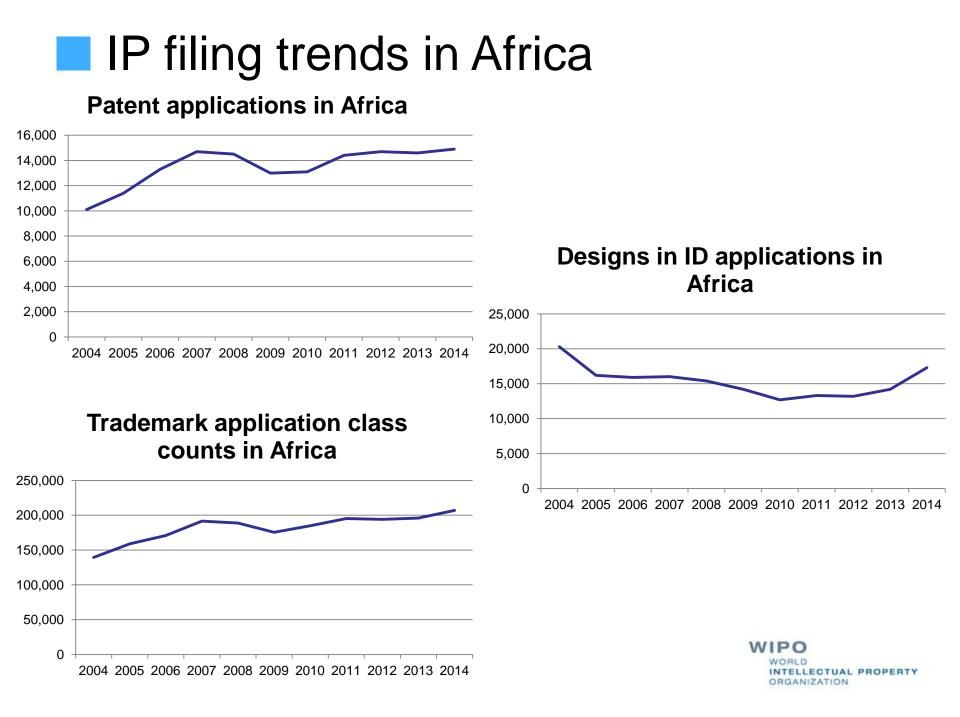




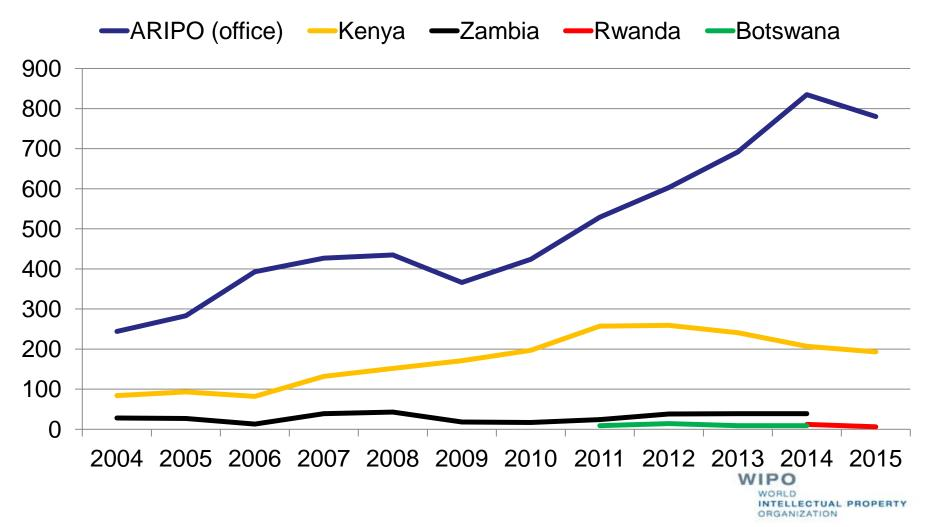




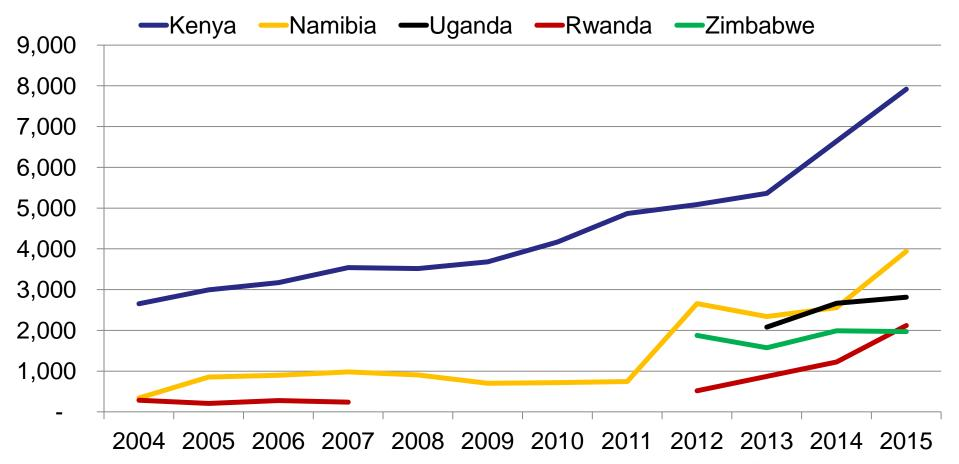




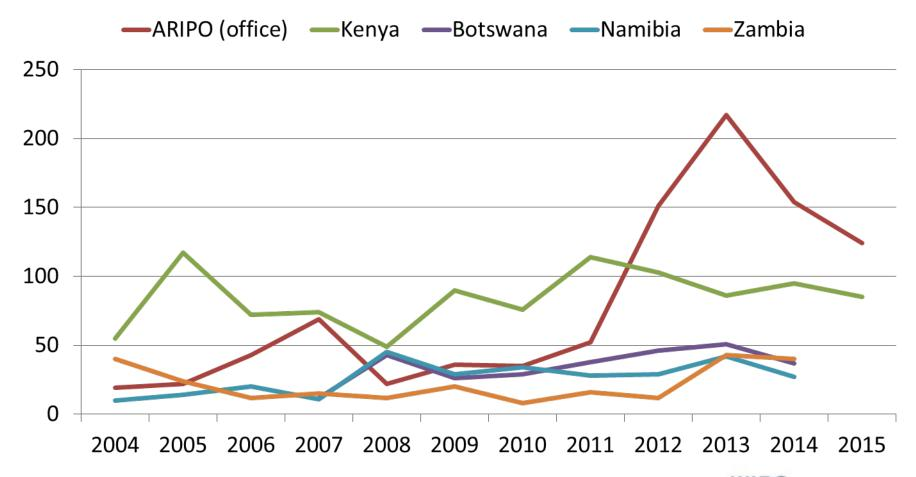
Patent filing trends for selected ARIPO member states



Trademark filing trends for selected ARIPO member states



Industrial design filing trends for selected ARIPO member states



Collaboration and cooperation

- Any questions on how we can help?
- Website: <u>www.wipo.int/ipstats/</u>
- e-mail: ipstats.mail@wipo.int

Ryan Lamb WIPO Economics and Statistics Division