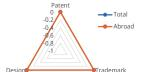
## Intellectual property statistical country profile 2022

# Burundi

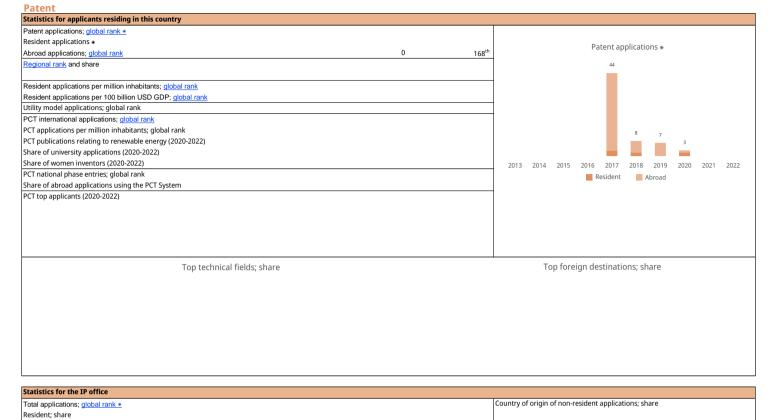
#### Rankings are delineated on a scale of 0 to 100, designating first place as 100, last place as 0, and 50 indicating the midpoint.



#### ▶ WIPO IP Statistics Data Center

Find out more about the Global Innovation Index ranking

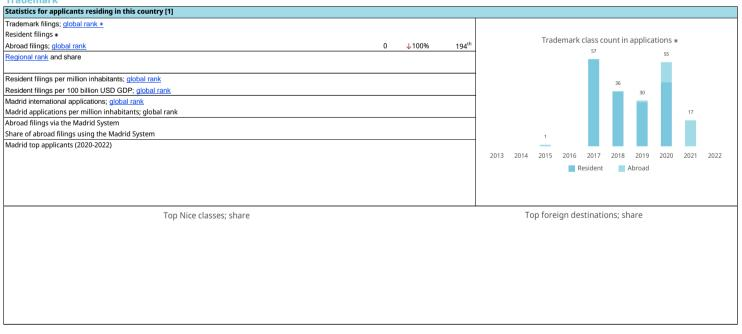
•	Find	out	more	about	tne	Glob



# **Trademark**

Non-resident; share Patent Grants Patents in force; global rank

National IP office - applications per examiner National IP office - grant delay in months



Statistics for the IP office [1]	
Total filings; global rank *	Country of origin of non-resident filings; share
Resident; share	
Non-resident; share	
Number of Classes Specified in Trademark Registrations	
Trademarks in force; global rank	
National IP office - applications per examiner	
National IP office - registration delay in days	

#### Industrial design

211dd5d1d1 dc5lg11		
Statistics for applicants residing in this country [2]		
Designs in applications; global rank *		
Resident filings *		Design count in applications *
Abroad filings; global rank	0 14	6 <sup>th</sup>
Regional rank and share		
		2
Resident filings per million inhabitants; global rank		
Resident filings per 100 billion USD GDP; global rank		
Hague international filings; global rank		
Abroad filings via the Hague System		
Share of abroad filings using the Hague System		
Hague top applicants (2020-2022)		
		2013 2014 2015 2016 2017 2018 2019 2020 2021 2022
		Resident Abroad
Top Locarno classes; share		Top foreign destinations; share
Top Educatio classes, strate		
Charling for the VD office 191		

Statistics for the IP office [2]	
Total filings; global rank *	Country of origin of non-resident filings; share
Resident; share	
Non-resident; share	
Number of Designs in Industrial Design Registrations	
Industrial designs in force; global rank	
National IP office - applications per examiner	
National IP office - registration delay in days	

## **Geographical indications**

Geographical indications in force by product category	Geographical indications in force by legal means	

# Plant variety

Tutte variety			
Plant variety applications filed by applicants residing in this country	Plant variety in force		
Resident	National		
Abroad			
Regional			

## Note

- (1) For trademarks, filings refer to the number of classes specified in applications.
- (2) For industrial designs, filings refer to number of designs contained in applications.
- (3) Statistics are produced regardless of whether the home office of the applicants supplied statistics or not. An asterisk symbol indicates that the home IP office did not supply statistics.
- (4) Statistics relating to "technical fields" are extracted from the Patstat database and are based on the publication date.
- (5) The indicator "resident applications per million population" is available for countries with a polulation greater than one million. The "indicator per GDP" is available for countries whose total GDP exceeds 10 billion US Dollar.
- (6) Shares of the top foreign destinations are based on absolute count of applications, that is, one application filed at a regional office is counted as one application niled at the European Union Intellectual Property Office or the Patent Office of the Cooperation Council for the Arab States of the Gulf is multiplied by the corresponding number of member states. One application filed at the European Patent Office or the African Regional Intellectual Property Organization is counted as one application abroad if the applicant does not reside in a respective member state, or as one resident application and one application abroad if the applicant resides in a respective member state.
- (8) Percentage with a plus or minus symbol indicates the percentage change from the previous year.
- (9) Both national and regional data are used to establish the list of countries relating to non-resident filings.

Source: WIPO statistics database; last updated: 12/2023