

ePCT

ePCT Overview

- Getting started http://pct.wipo.int/ePCT
- ePCT private services and ePCT public services
- eOwnership of PCT applications
- eHandshakes and sharing of access rights
- Features and functions
- Future developments



What is ePCT?

- Online portal that provides PCT services for both applicants and Offices
- Available since May 2011
- Provides secure and direct interaction with PCT applications maintained by the International Bureau
- ePCT-Filing Web-based filing of PCT applications (since October 2013)
- Applicants can conduct most PCT transactions electronically with the International Bureau



ePCT modes

- ePCT private services
 - Authentication using both a WIPO User Account (username and password) and a digital certificate
 - Access to full range of services and functions
 - Access to PCT applications filed as of January 1, 2009, including before publication
- ePCT public services
 - Only a WIPO User Account (username and password) is required
 - Limited functionality (document upload and third party observations) for all PCT applications regardless of filing date

ePCT private services

- http://pct.wipo.int/epct
- Create a WIPO User Account using the WIPO Accounts service
- Obtain/Upload a "supported" certificate
 - WIPO digital certificate
 - ☐ EPO digital certificate (smart card)
 - □JP SECOM digital certificate
 - ■KIPO digital certificate
- Note: USPTO digital certificates are NOT supported

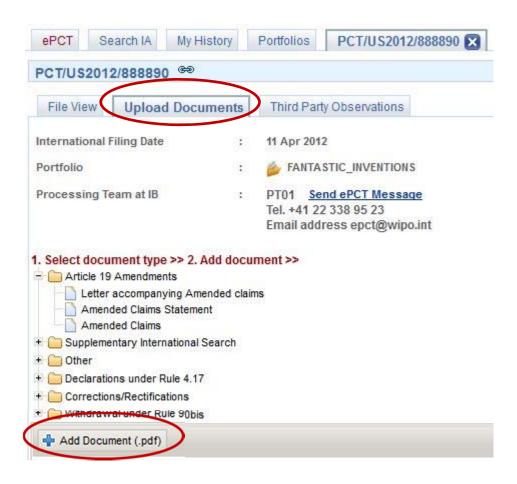
WIPO Digital Certificate

- A small electronic file with data that identifies the user (must be installed in your browser in order to authenticate access to ePCT private services)
- Available free-of-charge from WIPO, valid 2 years, renewable
- One-time opportunity to download the requested digital certificate (must be done within a week)
- Backup the digital certificate
 - Export and password protect the digital certificate (for details see the ePCT Applicant User Guide)
 - □E-mail the digital certificate to yourself and/or save it on a USB stick

ePCT public services (1)

- Create a WIPO User Account using the WIPO Accounts service
 - □ https://pct.wipo.int/wipoaccounts/ePCT/public/register.jsf
- Documents can be uploaded for all PCT applications which are available in the electronic processing system of the International Bureau
- User Guide for Document Upload available
 - □ http://www.wipo.int/export/sites/www/pct/en/epct/pdf/transit
 ion to epct for document upload.pdf

ePCT public services (2)





ePCT-Filing

- Web-based filing of PCT applications filed in any language
- Real-time validation of data against the electronic processing system of the International Bureau
- Available to all PCT applicants
- For filings with RO/IB and other participating Offices
- Request form can be prepared in all PCT languages (except for Arabic which will be added in the future)
- Specification in PDF format (text-based formats coming soon)

eOwnership of PCT applications

- Right to access and manage a PCT application in ePCT
- Process is automatic when using ePCT-Filing
 - ■Access rights can be pre-assigned
- If ePCT-Filing is not used, additional steps are required to take eOwnership



Taking eOwnership

- At the time of electronic filing using PCT-SAFE or eOLF software
- Subsequent to electronic filing using a supported digital certificate
- Paper-filed applications or electronically-filed applications with non-supported digital certificate
- All other cases
- Multiple applications

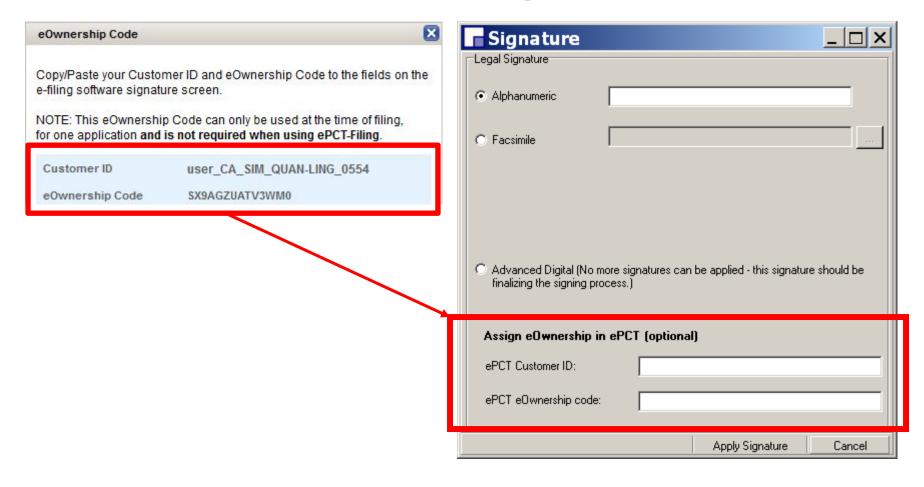


Taking eOwnership PCT-SAFE or eOLF electronic filing

WIPO PCT The International	al Patent System	DEMO
WORLD INTELLECTUAL PROPERTY OF	RGANIZATION	
Current time in Geneva, Switzerland 🚨 Wed	nesday, 19 February 2014, 11:16 CET	
ePCT eOwnership Notifications	My History Portfolios Workbench	ePCT-Filing Draft Actions
Default access rights to be given to my eHand	Ishake users when I am confirmed as eOwn	пег
Manage my default access rights	Edit/view	
Confirm eOwnership		
All fields marked with * are mandatory		
Confirm eOwnership	Single IA	
International Application Number *	:	
International Filing Date *	: [
Confirmation Code * 0	:	
Only for unpublished IAs		_
	Confirm Clear	
Request eOwnership Code for use in PCT e-fi	ling software	
Request eOwnership Code For use at the time of filing a new application	Request Code	

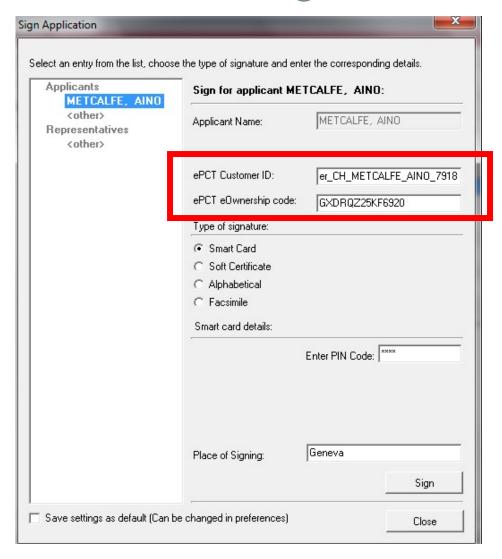


Taking eOwnership PCT-SAFE electronic filing





Taking eOwnership eOLF electronic filing






Taking eOwnership PCT-SAFE or eOLF electronic filing

- Indications provided at the time of filing will be verified by the International Bureau against the record in ePCT
- eOwnership automatically assigned
- Timing depends on the receiving Office (RO)
 - ☐ Filings at RO/IB: more of less immediately after filing
 - ☐ Filing made at other ROs: only when the Record Copy is received at the International Bureau



Taking eOwnership After electronic filing of an unpublished application

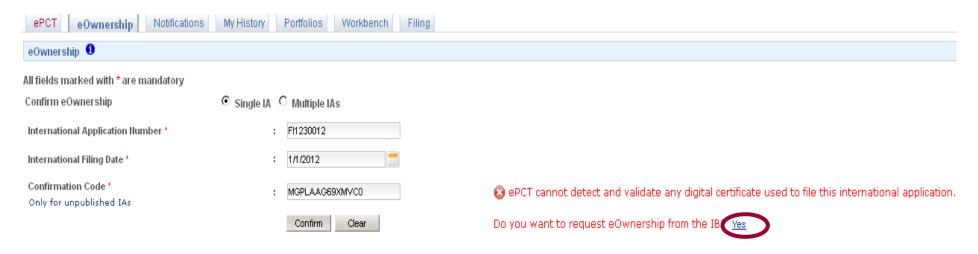
- Unpublished e-filed applications using a supported digital certificate
 - ■Both the e-filing and ePCT digital certificates must match
 - □ Enter the confirmation code in the bottom right-hand corner of Form PCT/IB/301
 - eOwnership automatically assigned



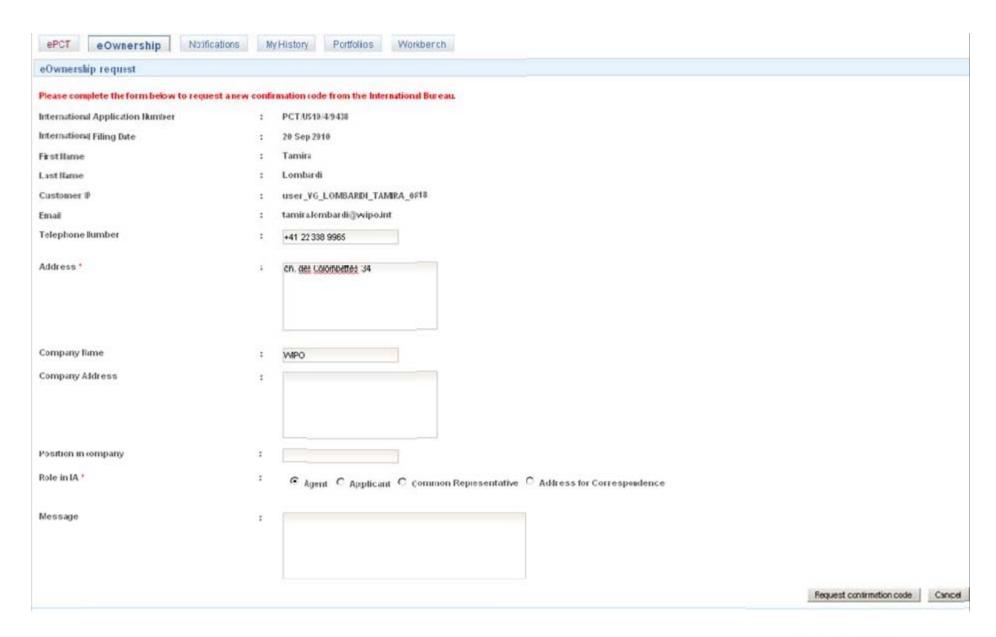
WIPO | PCT
The International
Patent System

Taking eOwnership Paper or non-supported digital certificate

- Applications filed on paper or with non-supported digital certificate (unpublished applications only)
- Enter PCT/IB/301 confirmation code
- Will trigger an on-line form for the International Bureau to approve or reject the request

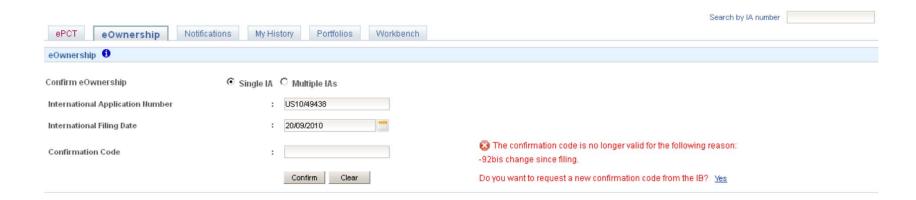






Taking eOwnership Other Cases

■ For all other cases, by online request to the International Bureau, e.g., published applications, Rule 92*bis* changes





eOwnership approval by the IB

- Only requests from persons on the file of a PCT application can be approved
 - Applicant, agent, person appointed as address for correspondence, person named on the transmittal receipt for e-filed applications
- If the International Bureau cannot match the request with a person on the file, form PCT/IB/345 containing the confirmation code will be sent to the address for correspondence
- The notification also contains the contact details of the requestor, so that the person at the address for correspondence can pass on the confirmation code if appropriate

Sharing of Access Rights – eHandshake (1)

- First step in providing access to PCT applications
- Consists in the association and trusted recognition between different WIPO User Accounts
- eHandshakes do not directly result in shared access rights which have to be specifically assigned (default access rights options can be pre-defined)
- eHandshake screen is hosted in WIPO Accounts (your name at the top of the screen functions as a shortcut link, or select "My Account" from the cogwheel)



Sharing of Access Rights – eHandshake (2)

- Request new eHandshake
 - ☐ If you know the associate's customer ID, enter it in the corresponding field



□ If you do not know the associate's customer ID, send yours by e-mail so that the associate can initiate the process

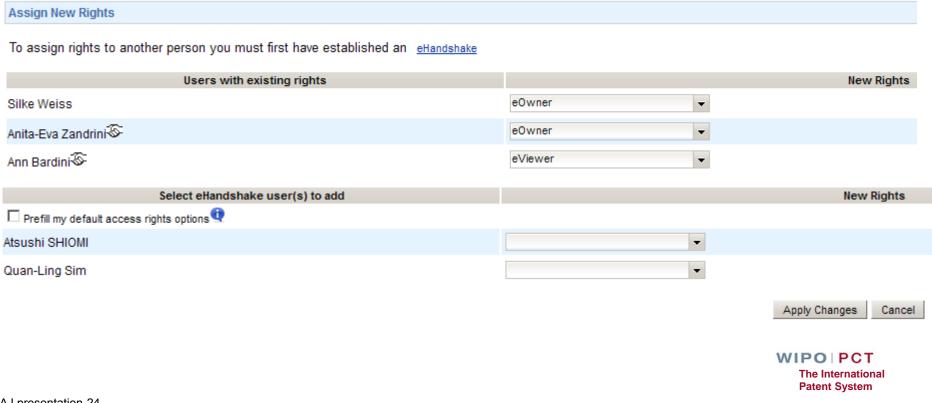


Types of Access Rights

- eOwner
 - Complete control over all aspects of the PCT application
- eEditor
 - ☐ Can do everything except assign access rights
- eViewer
 - "Look" but don't "Touch"
- Full history of all access rights modifications is available
- Assignment of access rights for multiple applications
- Access rights automatically assigned to default list of eHandshake users
 WIPOIPCT

Assigning and Managing Access Rights

An eOwner can give access rights to other persons, change the type of access right, and remove them via the Workbench or the Access Rights of each application



Workbench

- List of all PCT applications to which you have access (eOwner, eEditor, eViewer)
- The Workbench contains a number of columns
 - □ IA Number
 - □ IA Status
 - ☐ File Ref
 - [...]
- Various filter options can be applied to the Workbench
- Clicking on a PCT application will open up a detailed File View

File View

- Access to the PCT file maintained by the International Bureau (documents plus up-to-date bibliographic data)
- Front-page preview
- My Comments (visible only to the current ePCT user)
- Warning (viewable to all users who have access rights)
- Information about the target date for international publication
- Indications about the public availability of each document type
- Direct link to the PCT application in PATENTSCOPE (as of the publication date)

Notifications

- Preferences
 - ☐ Specify the events in the lifecycle of a PCT application for which you want to receive notifications
 - Manner and type of notifications
- Filters
 - ☐ Received date, read date, date range
- Clearing notifications
 - □ Removing notifications from the list

My History

- All actions that "you" as a user have performed in ePCT
- Default view is for the last one week period
- There is also a similar History function within each PCT application which includes all actions by all ePCT users and some actions taken by the International Bureau

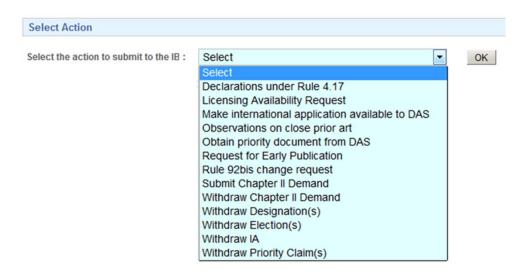
Portfolios

- User-defined personal folders for filing and grouping PCT applications
- PCT applications contained in portfolios are links to applications contained in the workbench
- Deletion of PCT applications from a portfolio only deletes the folder link, not the applications themselves



Actions (1)

"Actions" can only be submitted to the International Bureau (currently)



■ The user benefits from pre-filled bibliographic data and automated validations to avoid errors



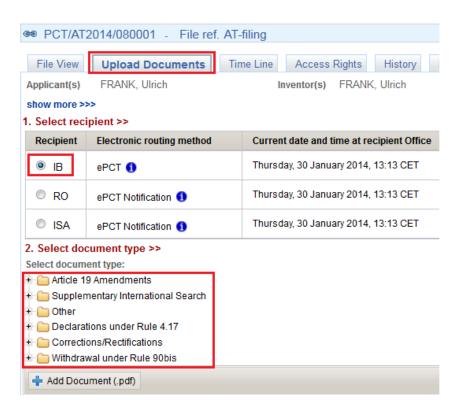
Actions (2)

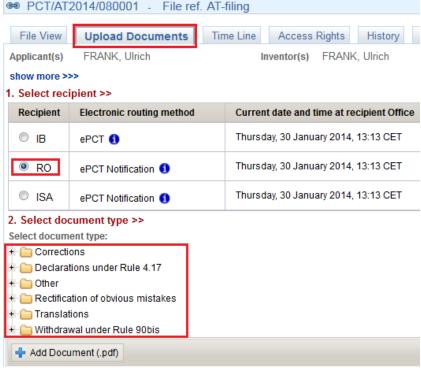
- Data submitted through "Actions" are directly imported for processing with no need for retyping (reduces potential transcription errors)
- All "Actions" are subject to review by the International Bureau
- "Actions" should be used instead of the equivalent document upload
- Option to save "Actions" as a draft



Upload Documents (1)

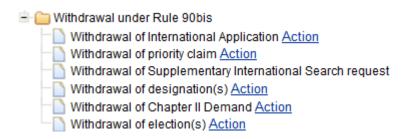
- Documents (PDF) can be uploaded for all PCT applications that are available in the electronic processing system of the International Bureau
- Simple, secure alternative to sending documents by mail or fax
- Types of document selectable for upload depend on the recipient selected





Upload Documents (2)

- Current date and time at the recipient Office is displayed in the interface and is set as the date of receipt of uploaded documents
- After upload, documents are visible in the File View in ePCT and the recipient Office is notified by the system
- As an alternative to document upload, where an equivalent ePCT "Action" exists, a link to the "Action" is displayed next to the document type





Time Line

- Date and time in Geneva, Switzerland, is displayed at the top of the screen to facilitate awareness of deadlines
- Graphical representation of PCT time limits
- Summary of key dates
- E-mail alerts for most of these time limits can be set up in Notification Preferences



Bibliographic Data

- Up-to-date bibliographic data for the PCT application being viewed
- Preview of bibliographic data in publication front page layout
- Download of bibliographic data in PDF format
- Where the language of filing of an international application is Chinese, Japanese, Korean or Russian, bibliographic data is now available in those languages in addition to the English transliteration

Future Developments (1)

- User interface in all PCT languages
- Progressive extension of ePCT-Filing to other receiving Offices
- EFS-Web mode for filings with RO/US
- 'Cloning' of PCT applications
- Real-time online credit card payment to the International Bureau
- Text-based formats for the specification (currently limited to PDF)



Future Developments (2)

- Single specification document
- Additional draft options
 - Declarations
 - ☐ Third Party Observations in ePCT public services
- Fee reductions for all ISAs/IPEAs
- Same day corrections for ePCT filings
- Clearer signature options



Need help with ePCT

- Use the "CONTACT US" link in the ePCT header
- PCT eServices
 - ☐Tel: +41-22-338-9523 (Monday to Friday, 9am-6pm Geneva time)
 - □ E-mail: <u>ePCT@wipo.int</u>
- More Information
 - □ ePCT Applicant User Guide

